

KR 12 R750 Z340 CR



Designation	KR 12 R750 Z340 CR
Number of axes	4
Pose repeatability XY	± 0.025 mm
Pose repeatability Z	± 0.005 mm
Pose repeatability R	± 0.005 °
Weight	approx. 52 kg
Rated payload	6 kg
Maximum payload	12 kg
Maximum reach	750 mm
Mounting position	Floor
Footprint	210 mm x 210 mm

Axis data

Motion range	
Motion range, axis 1	±145 °
Motion range, axis 2	±145 °
Motion range, axis 3	-340 mm / 1 mm
Motion range, axis 4	±355 °
Speed with rated payload	
Axis velocity, axis 1	425 °/s
Axis velocity, axis 2	655 °/s
Axis velocity, axis 3	1.1 m/s
Axis velocity, axis 4	2700 °/s

Operating conditions

Ambient temperature during oper- 0 °C to 42 °C (273 K to 315 K) ation

Protection rating

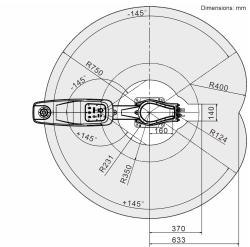
Protection rating (IEC 60529)	IP54
-------------------------------	------

Controller

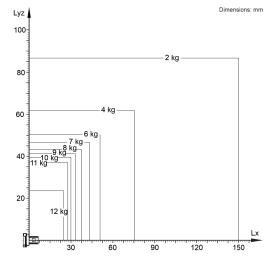
Certificates

Controller	KR C5 micro
Certificates	
ESD requirements	IEC61340-5-1; ANSI/ESD S20.20

Workspace	graphic
-----------	---------




Payload diagram



The KR 12 R750 Z340 CR is designed for a rated payload of 6 kg in order to optimize the dynamic performance of the manipulator. With the reduced load center distances, higher loads up to the maximum payload may be used. The specific load case must be verified using KUKA.Load. For further consultation, please contact KUKA Support.

Cycle time



Details provided about the properties and usability of the products are purely for information purposes and do not constitute a guarantee of these characteristics. The extent of goods delivered and services performed is determined by the subject matter of the specific contract. No liability accepted for errors or omissions. 0000-405-655 / V1.1 / 01.12.2022 / en

CE/UL

KUKA Deutschland GmbH Zugspitzstrasse 140, 86165 Augsburg, Germany. Tel.: +49 821 797-4000, www.kuka.com